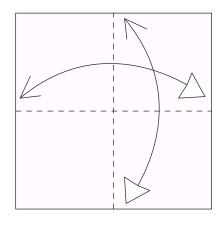
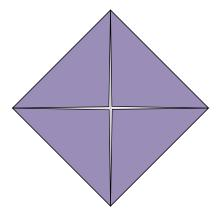
BASIC MODULE

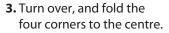



1. Begin with the white side up. Fold and unfold both edges.



2. Fold the four corners to the centre.








4. Turn over.

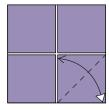
TONES

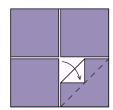
0

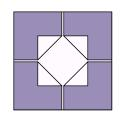


Modular origami halftoning Craig S. Kaplan MoSAIC, New York City 25–26 October 2014

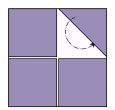
1/4

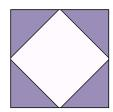






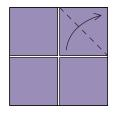
1/2

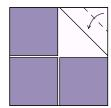


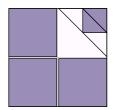


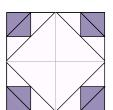
(It might be easier to unfold the unit partially in order to tuck the flaps in.)

3/4









1

